


Mammo **156**™ Phantom

Apply the gold standard QA solution for breast health.


- Measure and monitor mammography systems' signal to noise, resolution and image quality¹
- Comply with MQSA (FDA), ACR, EUREF, IAEA & ACPSEM requirements
- Simulate radiographic characteristics of compressed breast tissue
- Help improve patient outcomes



When the U.S. mandated mammography QA requirements via the the Mammography Quality Standards Act (MQSA), medical physicists, the ACR and the FDA worked with Gammex to design what is known today as the Mammo 156 Phantom.

The Mammo 156 Phantom helped establish the mammography repeatability and reproducibility standard. With this resource, any technologist (radiographer) on any machine can provide the same image set to help detect breast cancer.

The phantom mimics breast tissue. It is a feedback mechanism that provides a framework for constant improvement in early detection and mortality reduction. Imbedded objects mimic breast diseases, micro calcifications, fibrous structures and tumor masses.



Evaluate Image Quality

The Mammo 156 Phantom, by design, contains test objects that are both visible on any system and difficult to see on the best mammographic systems.



深圳为尔康科技有限公司 联系人:曾祥满 手机:13632925349

QQ: 274798107 电话: 0755-28896837 地址: 深圳市龙岗区沙平北路111号608A

网址: www.medicalQC.com 邮箱: szchina1718@163.com

The Mammo 156™ Phantom for Accreditation

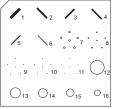
- Provides quick detection of objects from 0.16 to 2.0 mm
- First MQSA-approved mammography phantom


Specifications

Wax and acrylic equivalent to 4.2 cm thick compressed breast tissue. 50% adipose and 50% glandular.

Mammography Phantom:	156
Nylon Fibers (Fibrils):	6
Micro-calcifications:	5 Groups
Masses:	5
Dimensions: (L/W/H)	10.2 x 10.8 x 4.5 cm









A Full Line of Mammography QA Tools

Choose from kits that include everything you need to start a program, to kits for routine QC. Or select from disposable breast biopsy training tools, a breast compression device that measures compression force or phototimer consistency tools that test Automatic Exposure Control (AEC).





深圳为尔康科技有限公司 联系人:曾祥满 手机:13632925349

QQ:274798107 电话:0755-28896837 地址:深圳市龙岗区沙平北路111号608A

网址:www.medicalQC.com 邮箱:szchina1718@163.com